


Exercise 5C


1. Tick (\checkmark) the tiling patterns.

The patterns formed by repeating a shape again and again without overlaps or leaving any gaps are called tiling patterns.




Solution: c and d

2. Observe the tiling patterns and complete them by colouring.



Solution:



- a. Colour 1st and 3rd rows red and 2nd and 4th rows blue.
- Colour alternate squares in 1st and 3rd rows green.
 Colour alternate squares in 2nd and 4th rows red.
- c. Colour alternate diagonal arrows red and green.

Post Activity-Write key concept in the notebook.



H.O.D.

Co-Ordinator

Principal

S.Teacher	H.O.D.	Co-Ordinator	Principal